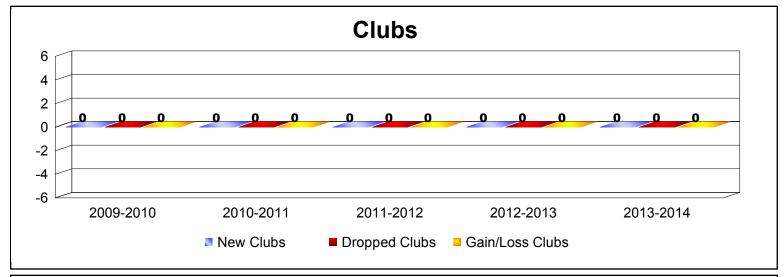
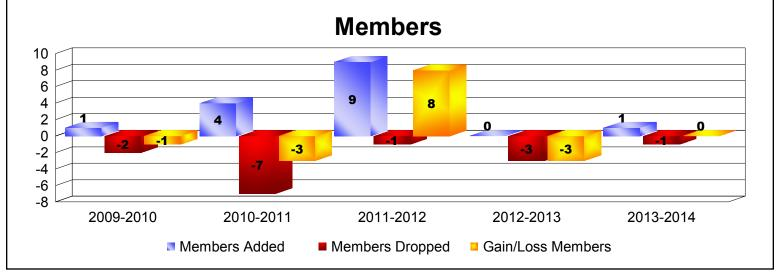
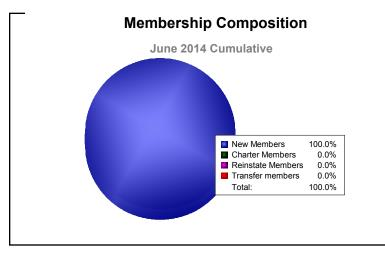
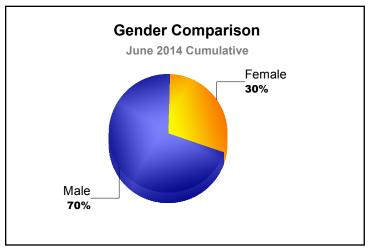
Year	New Clubs	Dropped Clubs	Gain/ Loss Clubs	New Members	Charter Members	Reinstate Members	Transfer Members	Total Member Added	Total Members Dropped	Gain/ Loss Members
2009-2010	0	0	0	1	0	0	0	1	-2	-1
2010-2011	0	0	0	4	0	0	0	4	-7	-3
2011-2012	0	0	0	8	0	0	1	9	-1	8
2012-2013	0	0	0	0	0	0	0	0	-3	-3
2013-2014	0	0	0	1	0	0	0	1	-1	0
Average	0	0	0	3	0	0	0	3	-3	0





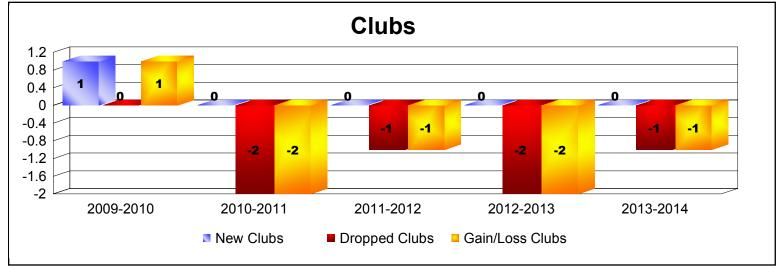


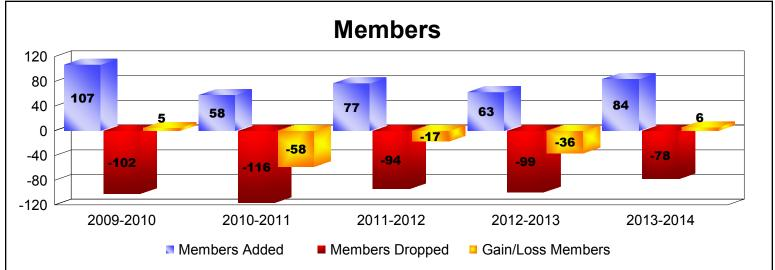


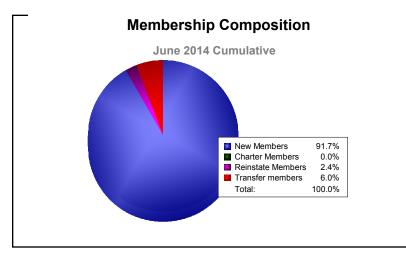
MBR0065 Page 1 of 2 9/2/2014 12:32:31PM

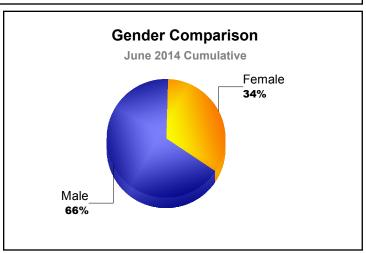
District U 3 QUEBEC As of June 2014 Cumulative

Year	New Clubs	Dropped Clubs	Gain/ Loss Clubs	New Members	Charter Members	Reinstate Members	Transfer Members	Total Member Added	Total Members Dropped	Gain/ Loss Members
2009-2010	1	0	1	66	36	4	1	107	-102	5
2010-2011	0	-2	-2	51	0	3	4	58	-116	-58
2011-2012	0	-1	-1	69	0	4	4	77	-94	-17
2012-2013	0	-2	-2	60	0	0	3	63	-99	-36
2013-2014	0	-1	-1	77	0	2	5	84	-78	6
Average	0	-1	-1	65	7	3	3	78	-98	-20









MBR0065 Page 2 of 2 9/2/2014 12:32:31PM